# **CONVEY**

#### Details:

- · Surface Aluminum profile for use with Series LL2 LED Engines.
- Stocked in 96" lengths but can be factory cut and assembled based on project requirements.

# **Standard Options:**

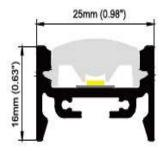
- · Factory cut lengths to 1/8" Increments.
- · Complete factory assembly with any Series LL2 LED Engines.
- 96" Power Leads

## **Custom Options:**

- · Standard finish is Aluminum
- · RAL Finishes available "RAL"
- · Factory applied color filters (Rosco)



#### **Cross Section:**



## Profile:

Standard finish is Anodized Aluminum. White and Black also available.

RAL Finishes available - Please specific Tiger Drylac # Example RAL9010-WHITE

RAL Finishes are quoted on a per project basis

#### Lenses:

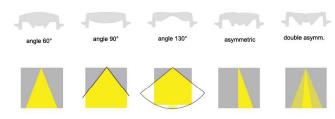
Frosted - PMMA optical lenses.

Lenses snap into the profile and can be easily changed at any time.

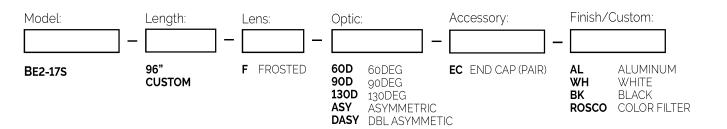
# **Accessories:**



End Cap (Pair) #EC



# **Ordering Information:**



Example: BE2-17S-96"-F-ASY-EC-RAL#9010-WHITE-ROSCO#R08 PALE GOLD