Details:

- · Versatile aluminum profile for use with Series LL1 LED Engines.
- Stocked in 96" lengths but can be factory cut and assembled based on project requirements.

Standard Options:

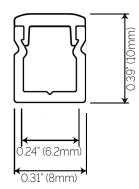
- · Factory cut lengths to 1/8" Increments.
- · Complete factory assembly with any Series LL1 LED Engines.
- 96" Power Leads

Custom Options:

- · Factory applied Magnet Strips "MAG"
- · RAL Finishes available "RAL"
- · Factory applied color filters (Rosco)



Cross Section:



Profile:

Standard finish is Anodized Aluminum

RAL Finishes available - Please specific Tiger Drylac # Example RAL9010-WHITE

RAL Finishes are quoted on a per project basis

Lenses:

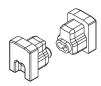
Clear - Allows for maximum LED efficiency. This should not be used in applications that are either direct view or where reflective surfaces would allow for LED imaging. (90-95% Transmittance)

Frosted - Reduced LED Efficiency but shields LED diodes from reflective imaging. Do not use for direct view applications. (80-85% Transmittance)

Opal - Maximum LED diffusion with a reduction in efficiency. Some tight pitch Series 1 LED's allow for direct view applications. (50-60% Transmittance)

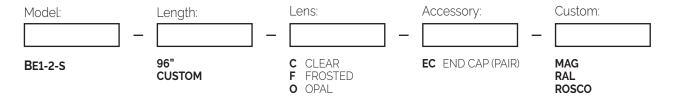
Lenses snap into the profile and may be easily changed at any time.

Accessories:



End Cap (Pair) #EC

Ordering Information:



Example: BE1-2-S-96"-F-EC-MAG-RAL#9010-WHITE-ROSCO#R08 PALE GOLD